
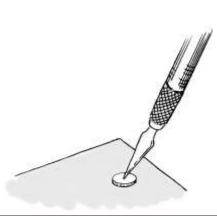
This page under construction.


First 3 from some previous articles on how-to-do Manhattan style -- if you want

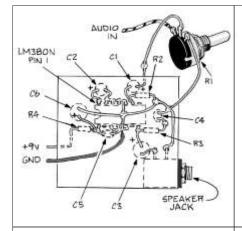


Next 3 done for you -- basic how-to using the Manhattan "kit-of-parts"










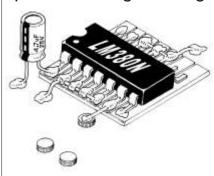
Bottom view of the "perf-board" version. Original much larger. Do you want the component ID's shown?

Next 4 are for the "kit-of-parts" version -- Originals much larger. Want labeling on components?

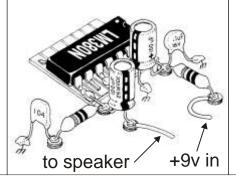
Mounting LM380 & pads



Construction of LM380 pins 1-7 and grounding



Construction of LM380 pins 8-14



Adding volume control and related parts

